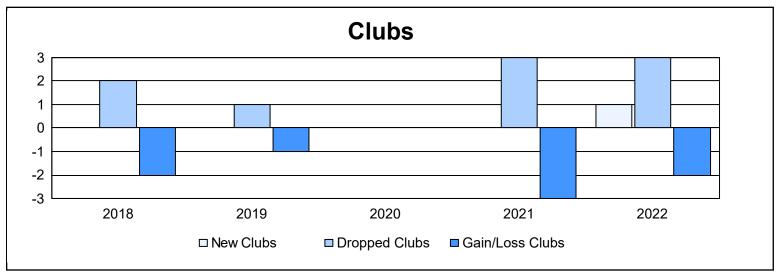
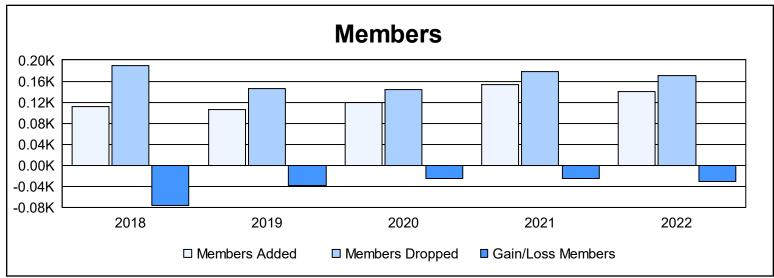
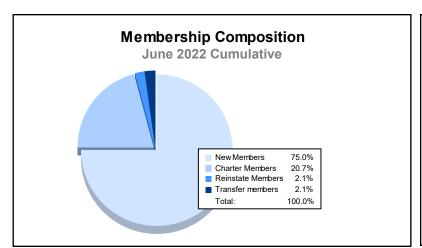
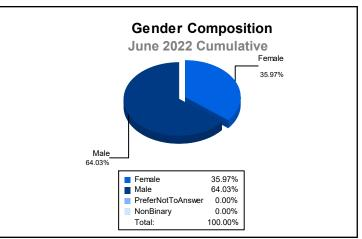
District 18 N As of June 2022 Cumulative

Year	New Clubs	Dropped Clubs	Gain/ Loss Clubs	New Members	Charter Members	Reinstate Members	Transfer Members	Total Member Added	Total Members Dropped	Gain/ Loss Members
2017-2018	0	2	-2	93	1	15	3	112	189	-77
2018-2019	0	1	-1	91	2	4	9	106	145	-39
2019-2020	0	0	0	99	0	7	13	119	144	-25
2020-2021	0	3	-3	137	0	12	4	153	179	-26
2021-2022	1	3	-2	105	29	3	3	140	171	-31
Average	0	2	-2	105	6	8	6	126	166	-40









MBR0065 Page 2 of 2 9/12/2022 2:35:46PM